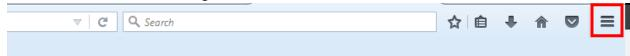
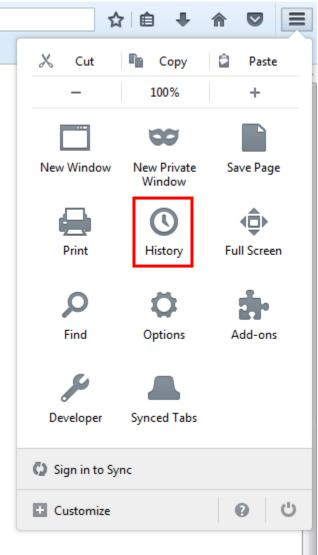
Clearing Browsing History-Firefox

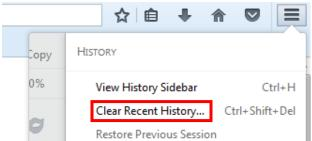
- 1. Open Firefox on your computer
- 2. Select the menu button on the right-hand side of the screen



3. Select History



4. Select Clear Recent History



5. In the drop-down menu, select Everything. Make sure that all checkboxes are selected and select Clear Now.

Clear All History	
Time range to clear:	Everything 🔹
All his This a	Last Hour Last Two Hours Last Four Hours Today
▲ D <u>e</u> tails	Everything
Browsing & Download History	
Form & Search History	
Cookies	
Cache	
Active Logins	
Offline Website Data	
Site Preferences	
Clear Now Cancel	

Once your browsing history is cleared, please close the browser, then re-start it.